
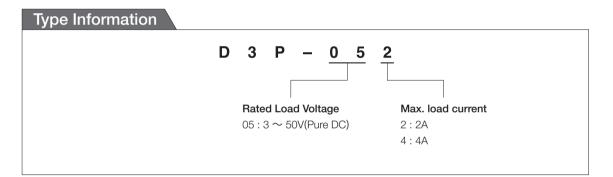
D3P-052, D3P-054

D3P series

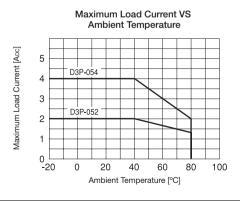


Features

- Small size, Resin casted molding type
- Available for PCB high-density packaging
- Max. load current at 2A, 4A
- SSR for DC load
- Dielectric strength between input and output at 2,500V/1 min.



Characteristics



* Description in the catalogue is subject to change without notice. Please read the specifications thoroughly before using.

* Please contact JEL SYSTEM for further information.

В

21

32

С

3.8

4.7

Size

Model

D3P-052

D3P-054

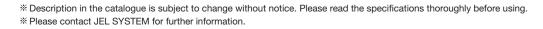
А

35

41

Dimensions (mm)

Equivalent Circuit





B (Max)

10 (Min)

Hole size \$\$ 1.4

8.0 (Max)

4-φ1.0

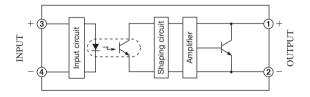
4.0

A (Max)

1

10.16 12.7

5.08



Solid State Relay

D3P-052, D3P-054

Ratings

(Ta = 25℃)

(Ta = 25℃)

	Item	Symbols	D3P-052	D3P-054	Units
Output	Maximum Load Voltage	Vomax	50		VDC
	Load Voltage Range	Vo	Pure DC Bridge Rectification	3~50 35	VDC Vrms
	Maximum Load Current	Іомах	2	4	ADC/Arms
	Surge Current Ratings	Isurge	3(lsec)	10(0.1sec)	A
Input	Maximum Input Voltage	Vimax	24		VDC
	Input Impedance	Rin	1500±20%		Ω
General	Dielectric Strength	Viso	2,500/1min.(Between input and output)		VACrms
	Isolation Resistance	Riso	10 ⁸ and above DC500V(Between input and output)		Ω
	Operating Temperature Range	Topr	-20~+80		Ĉ
	Storage Temperature Range	Тѕтс	- 30~+ 100		°C

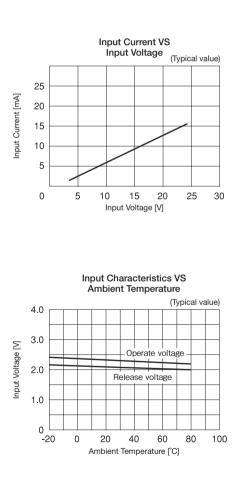
Electrical Characteristics

	Item	Symbols	D3P-052	D3P-054	Units
Output	Off State Leakage Current	Ilek	1.0 and below(V_0 =50V)		μΑσο
	On State Voltage Drop	VSAT	1.2 and below		VDC
	Minimum Load Current	Іоміл	1		mA
Input	Input Voltage Range	Vi	3.5~24		VDC
	Operate Voltage	VP	3.5 and below		VDC
	Release Voltage	VD	1 and	above	VDC
General	Operate Time	Τον	0.5ms and below	0.5ms and below(Resistance load)	
	Release Time	TOFF	0.5ms and below(Resistance load)		
	Capacitance	Сю	15 and below		PF

* Description in the catalogue is subject to change without notice. Please read the specifications thoroughly before using.

* Please contact JEL SYSTEM for further information.

D3P-052, D3P-054



Peak Surge Current VS Duration

Duration [sec]

1

10

0.1

D3P-054

Non-Repetitive Surge Current [A]

14

12

10

8

6 4 2

0.01

Description in the catalogue is subject to change without notice. Please read the specifications thoroughly before using.
Please contact JEL SYSTEM for further information.