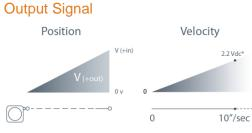




The PT9301 is a combination position and velocity transducer for demanding long-range applications requiring a linear position measurements in ranges up to 1700". A precision plastic-hybrid potentiometer provides accurate position feedback while a self-generating DC tachometer provides a velocity signal that is proportional to the speed of the traveling stainless-steel measuring cable.

As a member of Celesco's innovative family of NEMA-4 rated cable-extension transducers, the PT9301 offers numerous benefits. It installs in minutes, functions properly without perfectly parallel alignment, and when its cable is retracted, it measures only 6".



*velocity output rate = $361 \text{ mV} \pm 3\% @ 100 \text{ inches per min.}$

PT9301

Cable Actuated Sensor Heavy Industrial • Position/Velocity Output

Linear Position/Velocity to 550 inches (1400 cm) Rugged Powder-Painted Aluminum Enclosure VLS Option to Prevent Free-Release Damage IP68 • NEMA 6 Protection

General

Full Stroke Range Measuring Cable Options Enclosure Material Sensor, Position Sensor, Velocity Maximum Retraction Acceleration Maximum Velocity Weight, Aluminum (Stainless Steel) Enclosure

Position

Output Signal Accuracy Repeatability Resolution Sensor, Position Potentiometer Cycle Life Input Resistance Options Power Rating, Watts Recommended Maximum Input Voltage Output Signal Change Over Full Stroke Range

Velocity

Output Signal Linearity Repeatability Sensor Input Voltage Output Voltage @ 100 inches per minute Output Impedance

Output Ripple (for velocity ≥ 1.29 inches per second)

Environmental

Enclosure Operating Temperature Vibration 0-75 to 0-550 inches stainless steel or thermoplastic powder-painted aluminum plastic-hybrid precision potentiometer DC tach generator see ordering information

see ordering information 8 lbs. (16 lbs.) max.

voltage divider (potentiometer) ± 0.10% full stroke ± 0.02% full stroke essentially infinite plastic-hybrid precision potentiometer ≥250,000 500, 1K, 5K or 10K Ω (see ordering information) 2.0 at 70°F derated to 0 at 250°F 30V (AC/DC)

94% ±4% of input voltage

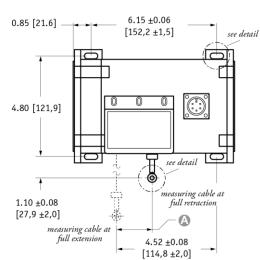
DC tachometer output better than $\pm 0.10\%$ of output at any velocity $\pm 0.10\%$ of reading tach generator none required 361 mV $\pm 3\%$

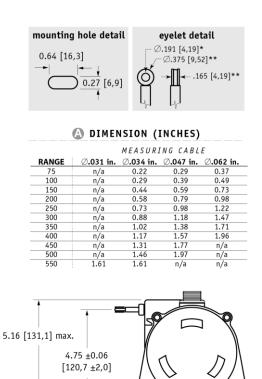
350 ohms ±10%

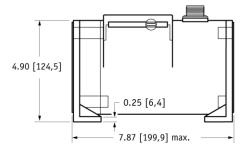
±3% rms

NEMA 4/4X/6, IP 67/68 -40° to 200°F (-40° to 90°C) up to 10 g to 2000 Hz maximum

Fig. 1 – Outline Drawing (18 oz. cable tension only)







DIMENSIONS ARE IN INCHES [MM] tolerances are 0.03 IN. [0.5 MM] unless otherwise noted.

Ordering Information





Full Stroke Range:

Border code:	0075	0100	0150	0200	0250	0300	0350	0400	0450*	0500*	0550*
full stroke range, min:	75 in.	100 in.	150 in.	200 in.	250 in.	300 in.	350 in.	400 in.	450 in.	500 in.	550 in.

Enclosure Material and Measuring Cable Tension:

* – 36 oz. cable tension strongly recommended

5.30 [134,6]

500 inches

front

aluminum/18 oz.

.034 nylon-coated stainless

6-pin plastic connector

500 ohm position / DC tachometer velocity

* tolerance = +.005 -.001 [+.13 -.03] ** tolerance = +.005 -.005 [+.13 -.13]

Sample Model Number:

enclosure/cable tension:

B electrical connection:

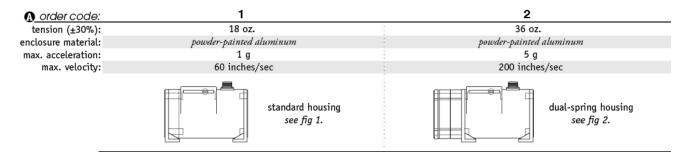
B measuring cable:

G cable exit:

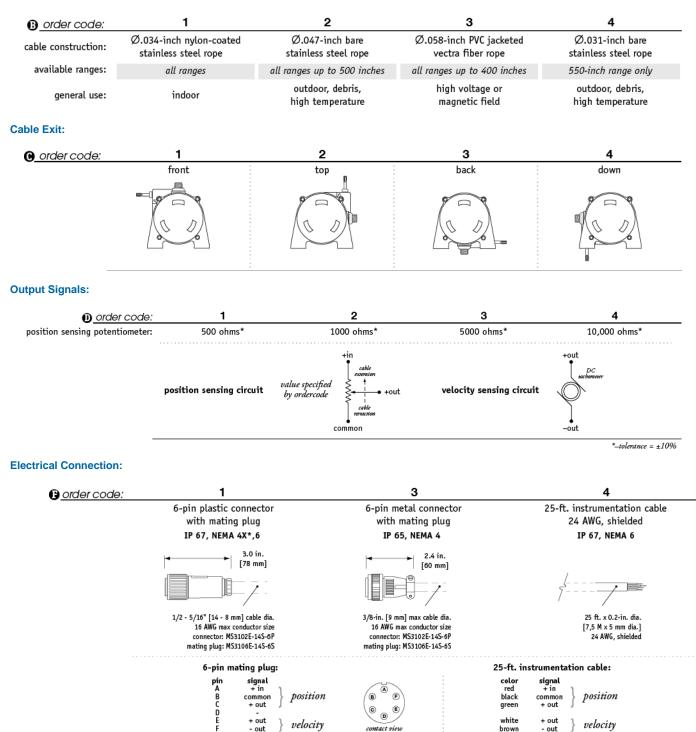
output signal:

R range:

PT9301 - 0500 - 111 - 1110



Measuring Cable:



D

contact view

+ out - out

velocity

*-applies to stainless steel enclosure only

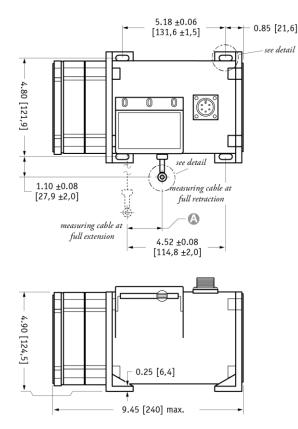
velocity

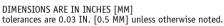
white

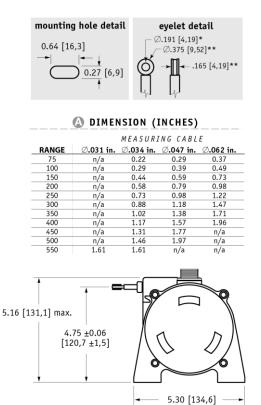
brown

+ out - out

Fig. 2 – Outline Drawing (36 oz. cable tension only)







* tolerance = +.005 -.001 [+.13 -.03] ** tolerance = +.005 -.005 [+.13 -.13]

NORTH AMERICA

Measurement Specialties, Inc., a TE Connectivity company 20630 Plummer Street Chatsworth, CA 91311 Tel +1 800 423 5483 Tel +1 818 701 2750 Fax +1 818 701 2799 info@celesco.com

TE.com/sensorsolutions

Measurement Specialties, Inc., a TE Connectivity company.

Measurement Specialties, TE Connectivity, TE Connectivity (logo) and EVERY CONNECTION COUNTS are trademarks. All other logos, products and/or company names referred to herein might be trademarks of their respective owners.

The information given herein, including drawings, illustrations and schematics which are intended for illustration purposes only, is believed to be reliable. However, TE Connectivity makes no warranties as to its accuracy or completeness and disclaims any liability in connection with its use. TE Connectivity's obligations shall only be as set forth in TE Connectivity's Standard Terms and Conditions of Sale for this product and in no case will TE Connectivity be liable for any incidental, indirect or consequential damages arising out of the sale, resale, use or misuse of the product. Users of TE Connectivity products should make their own evaluation to determine the suitability of each such product for the specific application.

© 2015 TE Connectivity Ltd. family of companies All Rights Reserved.

PT9301 12/01/2015